VELÍA ES

LOW LEVEL ORDER PICKERS

1.2 - 2.5 tonnes

EMPOWER YOUR OPERATOR... TRANSFORM YOUR OPERATIONS

Despite its ultra-compact size, our VELiA ES range of low level order pickers is packed with smart features that will have your operations running more efficiently, productively and reliably. Oh, and safer, too.

SPEC SHEET

 OPB12N2F
 OPB20N2P

 OPB12N2FP
 OPB25N2P

 OPB20N2
 OPB20N2X

 OPB25N2
 OPB20N2XP







VELÍA ES

OPB12-25N2(X)(F)(P) Series

LOW LEVEL ORDER PICKERS

1.2 - 2.5 tonnes





Its energy efficiency is top of its class. It's 14% more efficient than its closest competitor meaning you can work as leanly as possible. And its marketleading ergonomics mean your operators will be as comfortable and productive as possible - even through the longest shifts.

But, if that weren't enough, at the heart of every VELiA ES model is hyper-intelligent software that molds the truck's behaviour to your operator and your operations for performance that is consistently easier, steadier and safer.

With drive speeds of up to 13 km/h, VELiA ES is sure to pick up the pace of your operations... whichever model you choose (standard, rising platform [P], rising fork [F] and scissor lift [X]).

DRIVE

- Class-leading energy efficiency (14% lower than nearest competitor) ensures running costs are kept to a minimum.
- Powerful drive motor provides excellent traction and adjustable acceleration, deceleration and brake force, for smooth, quiet, controlled operation, extended shift length and lower maintenance requirements.
- Sensitive Drive System (SDS) senses faster or slower operator control movements and adjusts truck performance accordingly, contributing to safety and driver performance.
- Adaptive steering system ensures truck performance matches operator needs - whether travelling in reverse or at speed – for calm, smooth and precise operations.

OPERATOR ENVIRONMENT AND CONTROLS

- Flying start technology shortens acceleration time for ultimate picking productivity.
- Super-grip floor is non-slip ensuring operators are safe, for confident operations.
- Triple-suspension floating floor with sideways dampening and advanced cushioning, reduces microvibrations for exceptional operator comfort.
- Perfectly-angled footrest ensures optimal positioning of foot and ankle for drivers of all heights.
- Easy-access platform features low step height and chamfered edges minimising trip hazards for easy on/ off access.
- Next generation Maxius steering wheel absorbs vibrations and shocks to ensure class-leading ergonomics.
- Optional clear colour display alerts operators and service engineers to potential problems: avoiding damage, while enhancing safety and encouraging good maintenance.
- Rising operator platform lifts to 855mm for picking heights of up to 2.5 m - minimising stretching and straining for operators [P models only].

FORKS

- Bevelled easy-entry forks offer effortless pallet entry: reducing time and risk of pallet damage for increased efficiency.
- Choice of long forks ensures scissor lift models can carry up to four rollcages at once for increased efficiency. [X models only].

FRAME AND BODY

- Robust design benefits from extensive testing – including safety certification - for lower service costs and enhanced safety.
- Class-leading lift height up to 220 mm - offers high ground clearance for easy and safe handling on loading docks and ramps [Standard models).

ELECTRICAL AND CONTROL SYSTEMS

• Full electronic steering with no steering wheel kickback gives precise control for optimum productivity, efficiency and safety.

STEERING SYSTEM

- Small turning circle together with responsive steering and compact chassis allows exceptional manoeuvrability.
- Advanced electric steering allows precise control at speed, with automatic speed reduction in curves and automatic drive wheel centring.
- 100-degree steering angle ensures exceptional manoeuvrability - even in tight spaces.

BRAKES

- Regenerative braking with no drive wheel jamming or brake wear gives effective control and excellent energy efficiency.
- Anti-lock brakes ensure safe stopping - even on slippery surfaces - for ultimate safety.





There is more information on VELIA ES on mitforklift.com

For more extensive information please visit our website



mft2.eu/veliaes

VELÍA ES



OPTIONAL LI-ION BATTERY SYSTEMS

MAKE YOUR FORKLIFT (AND ITS FUEL) **GO EVEN FURTHER**



Tried, tested and proven in the field. lead-acid batteries have been the longstanding top choice for companies employing electric lift trucks. However, with long charging times, demanding maintenance requirements, the need for extra batteries and high risk of operator misuse, it can be a challenge. Fortunately, there's a new battery system on the block: Li-ion from Mitsubishi Forklift Trucks.

Designed to meet your business' demands - including multi-shift (24/7) operations - without the need for spare batteries, our high-performance Li-ion battery system is up to 40 per cent more efficient than lead-acid counterparts. Plus, it's virtually error-proof, thanks to its ultra-low-maintenance design which prevent cell damage.

- Exceptional, zero-emissions efficiency 40% more efficient than lead-acid batteries and free from
- Ultra-low maintenance design demands just a full charge each week to activate cell balancing, as well as an annual CSV export/update.
- No space requied With no need for charging areas, there's no cost for set up and you can keep your profitable space just that: profitable..
- Quick charge capabilities mean that just 15 minutes is all your battery needs to keep your truck going a few more hours. (It only takes 1 to 2 hours to fully charge a completely discharged battery.)
- Higher sustained voltage ensures more consistent lifting and driving performance, which is particularly noticeable towards the end of a shift.
- TriCOM Technology delivers exceptionally high system efficiency (up to 97%).

- Water-free design With no water in the battery and no need to top up, there's no risk of operators damaging
- Active protection componentry This continuously monitors the system, highlighting potential issues, including
- Short circuit protection is offered by system safeguards including: deepdischarge and overcharge protection, individual cell temperature and voltage monitoring.
- On-the-go performance and monitoring is possible thanks to the system's integrated monitoring system with easy-to-read display unit. as well as an opportunity charger on board.





MITSUBISHI

Battery capacity, Ah	208	312
Charger capacity, Ah 1 hour	100	300



mft2.eu/lion

	CHARACTERISTICS				
1.1	Manufacturer			Mitsubishi	Mitsubishi
1.2	Manufacturer's model designation			OPB20N2	OPB25N2
1.3	Power source			Battery	Battery
1.4	Operator type			Stand-on	Stand-on
1.5	Load capacity	Q	kg	2000	2500
1.6	Load center distance	c	mm	600	600
1.8	Load wheel axle to fork face (forks lowered)	x	mm	960	960
1.9	Wheelbase	у	mm	2054	2054
1.7	WEIGHT	у	111111	2034	2034
2.1	Truck weight without load, with maximum battery weight		kg	1079(1	1079(1
2.1	Axle loadings with nominal load & maximum battery weight, drive/load side		kg	1082/1997	1178 / 2401
	Axle loadings with normal tool & maximum battery weight, drive/load side		kg	829 / 250	829 / 250
2.3	WHEELS, DRIVE TRAIN		ĸy	027 / 230	027 / 230
2.1	Tyres: PT=Power Thane, Vul=Vulkollan, P=Polyurethane, N=Nylon, R=Rubber drive/load side			Vul / Vul	Vul / Vul
3.1				ø250	ναι / ναι ø250
3.2	Tyre dimensions, drive side		mm		
3.3	Tyre dimensions, load side		mm	ø85	ø85
3.4	Castor wheel dimensions (diameter × width)		mm	ø180 × 65	ø180 × 65
3.5	Number of wheels, load/drive side (x=driven)	1.40		4 / 1x1	4 / 1x1
3.6	Track width (center of tyres), drive side	b10	mm	494	494
3.7	Track width (center of tyres), load side	b11	mm	365	365
	DIMENSIONS	1.4		4.450	4470
4.2a	Height with mast lowered	h1	mm	1173	1173
4.4	Lift height	h3	mm	135	135
4.5	Height with mast extended	h4	mm	-	-
4.8	Seat- or stand height	h7	mm	123	123
4.14	Platform height, raised	h12	mm	-	-
4.15	Fork height, fully lowered	h13	mm	85	85
4.19	Overall length	l1	mm	2421	2421
4.20	Length to fork face	l2	mm	1271	1271
4.21	Overall width	b1/b2	mm	800	800
4.22	Fork dimensions (thickness, width, length)	s/e/l	mm	60 / 175 / 900-3600	60 / 175 / 900-3600
4.25	Outside width over forks (minimum / maximum)	b5	mm	480 / 660	480 / 660
4.32	Ground clearance at center of wheelbase, (forks lowered)	m2	mm	25	25
4.34a	Working aisle width (Ast) with 800×1200 mm pallets, load lengthwise	Ast	mm	2898	2898
4.35	Turning radius	Wa	mm	2231	2231
	PERFORMANCE				
5.1 ⁽³	Travel speed, with / without load		km/h	9.0 / 9.0	9.0 / 13.0
5.2	Lifting speed, with / without load		m/s	0.04 / 0.05	0.03 / 0.05
5.3	Lowering speed, with / without load		m/s	0.05 / 0.03	0.05 / 0.03
5.7	Gradeability, with / without load		%	7 / 15	7 / 15
5.10	Service brake			Electric	Electric
	ELECTRIC MOTORS				
6.1	Drive motor capacity (60 min. short duty)		kW	2.6	2.6
6.2	Lift motor output at 15% duty factor		kW	1.2	1.2
6.4	Battery voltage/capacity at 5-hour discharge		V/Ah	24 / 465-620	24 / 465-620
6.5	Battery weight		kg	366-493	366-493
6.6a	Energy consumption according to EN 16796		kWh/h	0.37	0.4
5.50	MISCELLANEOUS				
8.1	Type of drive control			Stepless	Stepless
10.74	Level of noise at the ear level of the driver according to EN 12 053:2001 and EN ISO 4871 in work LpAZ		dB(A)	62	62
	Level of noise at the ear level of the driver according to EN 12 053:2001 and EN ISO 4871, drive/lift/idle LpAZ		dB(A)	73 / 62 /-	73 / 62 /-
10.7.1	Whole-body vibration (EN 13 059:2002)		350.0	0.6	0.6
10.7.2	Hand-arm vibration (EN 13 059:2002)			<2.5	<2.5
10.7.3	G 1.2. (20.1)			-2.0	-2.0

- 1) Forks 540 × 1150, battery 620 Ah 2) Forks 540 × 1150/ lift 1200mm, battery 620 Ah
- 3) Optional higher travel speed 13.0 km/h without load for models OPB20N2 / N2P and OPB12N2F / N2FP
- 4) Inaccuracy of 4 dB(A)

- Ast = Wa x + 16 + 200
- Ast = Working aisle width
- Wa = Turning radius
- a = Safety clearance = $2 \times 100 \text{ mm}$ R = $\sqrt{(16 + x)^2 + (b12 / 2)^2}$
- l6 = Pallet length (800 or 1000 mm)
- b12 = Pallet width (1200 mm)

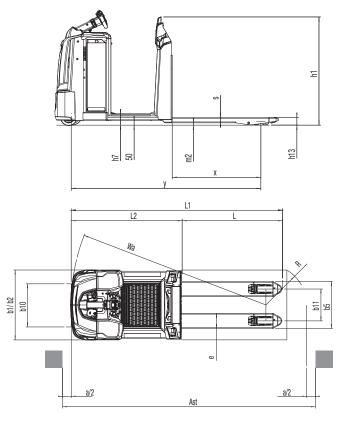


OPB20N2 / 25N2

STANDARD MODEL

2.0 - 2.5 tonnes





	CHARACTERISTICS				
1.1	Manufacturer			Mitsubishi	Mitsubishi
1.2	Manufacturer's model designation			OPB20N2P	OPB25N2P
1.3	Power source			Battery	Battery
1.4	Operator type			Stand-on	Stand-on
1.5	Load capacity	Q	kg	2000	2500
1.6	Load center distance	c	mm	600	600
1.8	Load wheel axle to fork face (forks lowered)	x	mm	960	960
1.9	Wheelbase	у	mm	2054	2054
1.7	WEIGHT	У	111111	2034	2034
2.1	Truck weight without load, with maximum battery weight		kg	1215(1	1215(1
2.2	Axle loadings with nominal load & maximum battery weight, drive/load side		kg	1130 / 2085	1223 / 2492
2.3	Axle loadings without load & with maximum battery weight, drive/load side		kg	913 / 302	913 / 302
2.3	WHEELS, DRIVE TRAIN		'\g	7107 302	7107 002
3.1	Tyres: PT=Power Thane, Vul=Vulkollan, P=Polyurethane, N=Nylon, R=Rubber drive/load side			Vul/ Vul	Vul/ Vul
3.2	Tyre dimensions, drive side		mm	ø250	ø250
3.3	Tyre dimensions, load side		mm	ø85	ø85
3.4	Castor wheel dimensions (diameter × width)		mm	ø180 × 65	ø180 × 65
3.5	Number of wheels, load/drive side (x=driven)			4 / 1x1	4 / 1x1
3.6	Track width (center of tyres), drive side	b10	mm	494	494
3.7	Track width (center of tyres), load side	b11	mm	365	365
3.7	DIMENSIONS	511		303	303
4.2a	Height with mast lowered	h1	mm	1394 / 2244	1394 / 2244
4.4	Lift height	h3	mm	135	135
4.5	Height with mast extended	h4	mm	-	-
4.8	Seat- or stand height	h7	mm	150	150
4.14	Platform height, raised	h12	mm	1000	1000
4.15	Fork height, fully lowered	h13	mm	85	85
4.19	Overall length	l1	mm	2421	2421
4.20	Length to fork face	12	mm	1271	1271
4.21	Overall width	b1/b2	mm	800	800
4.22	Fork dimensions (thickness, width, length)	s/e/l	mm	60 / 175 / 900-3600	60 / 175 / 900-3600
4.25	Outside width over forks (minimum / maximum)	b5	mm	480 / 660	480 / 660
4.32	Ground clearance at center of wheelbase, (forks lowered)	m2	mm	25	25
4.34a	Working aisle width (Ast) with 800 × 1200 mm pallets, load lengthwise	Ast	mm	2898	2898
4.35	Turning radius	Wa	mm	2231	2231
4.33	PERFORMANCE	***	111111	2231	2231
5.1 ⁽³	Travel speed, with / without load		km/h	9.0 / 9.0	9.0 / 13.0
5.2	Lifting speed, with / without load		m/s	0.04 / 0.05	0.03 / 0.05
5.3	Lowering speed, with / without load		m/s	0.05 / 0.03	0.05 / 0.03
5.7	Gradeability, with / without load		%	7 / 15	7 / 15
5.10	Service brake		70	Electric	Electric
3.10	ELECTRIC MOTORS			Licetife	Licetific
6.1	Drive motor capacity (60 min. short duty)		kW	2.6	2.6
6.2	Lift motor output at 15% duty factor		kW	2.2	2.2
6.4	Battery voltage/capacity at 5-hour discharge		V/Ah	24 / 465-620	24 / 465-620
6.5	Battery weight		kg	366-493	366-493
6.6a	Energy consumption according to EN 16796		kWh/h	0.37	0.4
0.0a	MISCELLANEOUS		KTTII/ II	0.07	0.4
8.1	Type of drive control			Stepless	Stepless
10.7(4	Level of noise at the ear level of the driver according to EN 12 053:2001 and EN ISO 4871 in work LpAZ		dB(A)	62	62
	Level of noise at the ear level of the driver according to EN 12 053:2001 and EN ISO 4871, drive/lift/idle LpAZ		dB(A)	73 / 62 /-	73 / 62 /-
10.7.1	Whole-body vibration (EN 13 059:2002)		UD(A)	0.6	0.6
10.7.2	Hand-arm vibration (EN 13 059:2002)			<2.5	<2.5
10.7.3	Traile diffi visitation (Et 10 007.2002)			~2.5	``L.J

- 1) Forks 540 × 1150, battery 620 Ah 2) Forks 540 × 1150/ lift 1200mm, battery 620 Ah
- 3) Optional higher travel speed 13.0 km/h without load for models OPB20N2 / N2P and OPB12N2F / N2FP
- 4) Inaccuracy of 4 dB(A)

- Ast = Wa x + 16 + 200
- Ast = Working aisle width
- Wa = Turning radius
- a = Safety clearance = $2 \times 100 \text{ mm}$ R = $\sqrt{(16 + x)^2 + (b12/2)^2}$
- l6 = Pallet length (800 or 1000 mm)
- b12 = Pallet width (1200 mm)

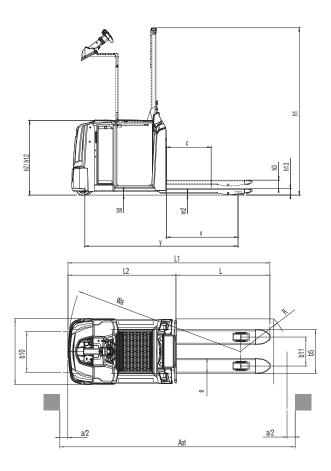


OPB20N2P / 25N2P 🗻

RISING PLATFORM MODEL

2.0 - 2.5 tonnes





	CHARACTERISTICS				
1.1	Manufacturer			Mitsubishi	Mitsubishi
1.2	Manufacturer's model designation			OPB20N2X	OPB20N2XP
1.3	Power source			Battery	Battery
1.4	Operator type			Stand-on	Stand-on
1.5	Load capacity	Q	kg	2000	2000
1.6	Load center distance	c	mm	1200	1200
1.8	Load wheel axle to fork face (forks lowered)	x	mm	1480	1480
1.9	Wheelbase	y	mm	2640	2640
1.7	WEIGHT	,		2040	2040
2.1	Truck weight without load, with maximum battery weight		kg	1333	1469
2.2	Axle loadings with nominal load & maximum battery weight, drive/load side		kg	1135 /2220	1230 / 2261
2.3	Axle loadings without load & with maximum battery weight, drive/load side		kg	929 / 404	1024 / 445
2.3	WHEELS, DRIVE TRAIN		il g	7277 404	10247 440
3.1	Tyres: PT=Power Thane, Vul=Vulkollan, P=Polyurethane, N=Nylon, R=Rubber drive/load side			Vul / Vul	Vul / Vul
3.2	Tyre dimensions, drive side		mm	ø250	ø250
3.3	Tyre dimensions, load side		mm	ø85	ø85
3.4	Castor wheel dimensions (diameter × width)		mm	ø180 × 65	ø180 × 65
3.5	Number of wheels, load/drive side (x=driven)			4 / 1x1	4 / 1x1
3.6	Track width (center of tyres), drive side	b10	mm	494	494
3.7	Track width (center of tyres), load side	b11	mm	326 / 356	326 / 356
0.7	DIMENSIONS	2		020 / 000	0207 000
4.2a	Height with mast lowered	h1	mm	1173	1394 / 2244
4.4	Lift height	h3	mm	765	765
4.5	Height with mast extended	h4	mm	1305	1305
4.8	Seat- or stand height	h7	mm	123	150
4.14	Platform height, raised	h12	mm	-	1000
4.15	Fork height, fully lowered	h13	mm	90	90
4.19	Overall length	l1	mm	3728 ⁽⁵	3728 ⁽⁵
4.20	Length to fork face	l2	mm	1353	1353
4.21	Overall width	b1/b2	mm	800	800
4.22	Fork dimensions (thickness, width, length)	s/e/l	mm		70 / 194 / 2375, 2850
4.25	Outside width over forks (minimum / maximum)	b5	mm	520 / 550	520 / 550
4.23	Ground clearance at center of wheelbase. (forks lowered)	m2	mm	20	20
4.34a	Working aisle width (Ast) with 800 x 1200 mm pallets, load lengthwise	Ast	mm	4074	4074
4.35	Turning radius	Wa	mm	2833	2833
4.55	PERFORMANCE	110		2000	2000
5.1 ⁽³	Travel speed, with / without load		km/h		
5.2	Lifting speed, with / without load		m/s	9.0 / 13.0	9.0 / 13.0
5.3	Lowering speed, with / without load		m/s	0.10 / 0.23	0.10 / 0.23
5.7	Gradeability, with / without load		%	0.17 / 0.23	0.17 / 0.23
5.10	Service brake		70	El/e/ctlr5c	Ele/c1r5c
3.10	ELECTRIC MOTORS			LICCUIOC	Dioculoc
6.1	Drive motor capacity (60 min. short duty)		kW	2.6	2.6
6.2	Lift motor output at 15% duty factor		kW	2.2	2.2
6.4	Battery voltage/capacity at 5-hour discharge		V/Ah	24 / 465-620	24 / 465-620
6.5	Battery weight		kg	366-493	366-493
6.6a	Energy consumption according to EN 16796		kWh/h	0.44	0.44
0.0a	MISCELLANEOUS		100000	0.44	0.44
8.1	Type of drive control			Stepless	Stepless
10.7(4	Level of noise at the ear level of the driver according to EN 12 053:2001 and EN ISO 4871 in work LpAZ		dB(A)	62	62
	Level of noise at the ear level of the driver according to EN 12 053:2001 and EN ISO 4871, drive/lift/idle LpAZ		dB(A)	73 / 62 /-	73 / 62 /-
10.7.1	Whole-body vibration (EN 13 059:2002)			0.7	
10.7.2	Hand-arm vibration (EN 13 059:2002)			0.,	
10.7.3					

- 1) Forks 540 × 1150, battery 620 Ah 2) Forks 540 × 1150/ lift 1200mm, battery 620 Ah
- 3) Optional higher travel speed 13.0 km/h without load for models OPB20N2 / N2P and OPB12N2F / N2FP
- 4) Inaccuracy of 4 dB(A)
- 5) Fork carriage length 2375 mm

- Ast = Wa x + 16 + 200Ast = Working aisle width
- Wa = Turning radius
- a = Safety clearance = $2 \times 100 \text{ mm}$ R = $\sqrt{(16 + x)^2 + (b12 / 2)^2}$
- l6 = Pallet length (800 or 1000 mm)
- b12 = Pallet width (1200 mm)

VELÍA ES

LOW LEVEL ORDER PICKERS

OPB20N2X

SCISSOR LIFT FORKS MODEL

2.0 tonnes

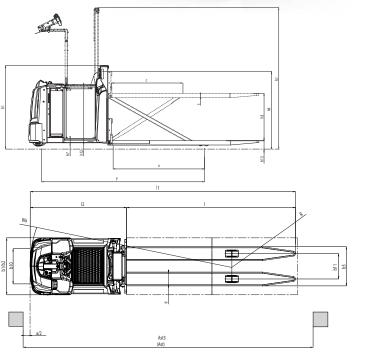


OPB20N2XP

SCISSOR LIFT FORKS AND RISING PLATFORM MODEL

2.0 tonnes





	CHARACTERISTICS				
1.1	Manufacturer			Mitsubishi	Mitsubishi
1.2	Manufacturer's model designation			OPB12N2F	OPB12N2FP
1.3	Power source			Battery	Battery
1.4	Operator type			Stand-on	Stand-on
1.5	Load capacity	Q	kg	1200	1200
1.6	Load center distance	c	mm	600	600
1.8	Load wheel axle to fork face (forks lowered)	x	mm	785	785
1.9	Wheelbase	у	mm	1929	1929
1.7	WEIGHT	,		1727	1727
2.1	Truck weight without load, with maximum battery weight		kg	1220(2	1356(2
2.2	Axle loadings with nominal load & maximum battery weight, drive/load side		kg	972 / 1448	1059 / 1497
2.3	Axle loadings without load & with maximum battery weight, drive/load side		kg	853 / 367	940 / 416
2.5	WHEELS, DRIVE TRAIN		9	0007 007	7.07 1.0
3.1	Tyres: PT=Power Thane, Vul=Vulkollan, P=Polyurethane, N=Nylon, R=Rubber drive/load side			Vul / Vul	Vul / Vul
3.2	Tyre dimensions, drive side		mm	ø250	ø250
3.3	Tyre dimensions, load side		mm	ø85	ø85
3.4	Castor wheel dimensions (diameter x width)		mm	ø180 × 65	ø180 × 65
3.5	Number of wheels, load/drive side (x=driven)		111111	4 / 1x1	4 / 1x1
3.6	Track width (center of tyres), drive side	b10	mm	494	494
	Track width (center of tyres), load side	b10		355	355
3.7	DIMENSIONS	ווע	mm	300	333
/ 2-	Height with mast lowered	h1	mm	1173	1394 / 2244
4.2a	-	h3		765 / 1115	765 / 1115
4.4	Lift height		mm	1275 / 1625	1275 / 1625
4.5	Height with mast extended	h4 h7	mm		
4.8	Seat- or stand height		mm	123	150
4.14	Platform height, raised	h12	mm	-	1000
4.15	Fork height, fully lowered	h13	mm	85	85
4.19	Overall length	l1	mm	2471	2471
4.20	Length to fork face	12	mm	1321	1321
4.21	Overall width	b1/b2	mm	800	800
4.22	Fork dimensions (thickness, width, length)	s/e/l	mm	56 / 186 / 950-1450	56 / 186 / 950-1450
4.25	Outside width over forks (minimum / maximum)	b5	mm	540 / 570	540 / 570
4.32	Ground clearance at center of wheelbase, (forks lowered)	m2	mm	25	25
4.34a	Working aisle width (Ast) with 800 x 1200 mm pallets, load lengthwise	Ast	mm	2881	2881
4.35	Turning radius	Wa	mm	2106	2106
	PERFORMANCE				
5.1 ⁽³	Travel speed, with / without load		km/h	9.0/ 9.0	9.0/ 9.0
5.2	Lifting speed, with / without load		m/s	0.20 / 0.41	0.20 / 0.41
5.3	Lowering speed, with / without load		m/s	0.30 / 0.36	0.30 / 0.36
5.7	Gradeability, with / without load		%	7 / 15	7 / 15
5.10	Service brake			Electric	Electric
	ELECTRIC MOTORS				
6.1	Drive motor capacity (60 min. short duty)		kW	2.6	2.6
6.2	Lift motor output at 15% duty factor		kW	2.2	2.2
6.4	Battery voltage/capacity at 5-hour discharge		V/Ah	24 / 465-620	24 / 465-620
6.5	Battery weight		kg	366-493	366-493
6.6a	Energy consumption according to EN 16796		kWh/h	0.37	0.37
	MISCELLANEOUS				
8.1	Type of drive control			Stepless	Stepless
10.74	Level of noise at the ear level of the driver according to EN 12 053:2001 and EN ISO 4871 in work LpAZ		dB(A)	62	62
	Level of noise at the ear level of the driver according to EN 12 053:2001 and EN ISO 4871, drive/lift/idle LpAZ		dB(A)	73 / 62 /-	73 / 62 /-
10.7.1	Whole-body vibration (EN 13 059:2002)		- 0.7	0.6	0.6

- 1) Forks 540 ×1150, battery 620 Ah
- 2) Forks 540 ×1150/ lift 1200mm, battery 620 Ah
- 3) Optional higher travel speed 13.0 km/h without load for models OPB20N2 / N2P and OPB12N2F / N2FP
- 4) Inaccuracy of 4 dB(A)

Ast = Wa - x + 16 + 200Ast = Working aisle width

Wa = Turning radius

a = Safety clearance = $2 \times 100 \text{ mm}$ R = $\sqrt{(16 + x)^2 + (b12/2)^2}$

l6 = Pallet length (800 or 1000 mm)

b12 = Pallet width (1200 mm)



LOW LEVEL ORDER PICKERS

OPB12N2F

RISING FORKS MODEL

1.2 tonnes

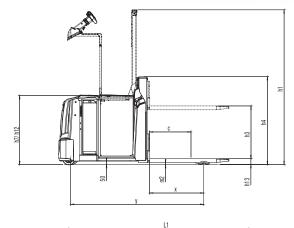
OPB12N2FP

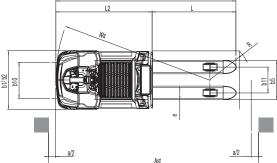
RISING FORKS AND RISING PLATFORM MODEL

1.2 tonnes









STANDARD EQUIPMENT & OPTIONS

• = Standard								
= Option	OPB20N2	OPB25N2	OPB20N2P	OPB25N2P	OPB20N2X	OPB20N2XP	OPB12N2F	OPB12N2FP
GENERAL								
Multifunctional steering wheel (electric 200°)	•	•	•	•	•	•	•	•
Power ON/OFF by Key switch	•	•	•	•	•	•	•	•
Hourmeter & BDI	•	•	•	•	•	•	•	•
ECO/PRO mode	•	•	•	•	•	•	•	•
Drive speed reduction in curves	•	•	•	•	•	•	•	•
Maximum drive speed adjusted according to load weight	•	•	•	•	•	•	•	•
Floor mat acting as dead man's pedal	•	•	•	•	•	•	•	•
Crane battery change	•	•	•	•	•	•	•	•
Polyurethane wheels	•	•	•	•	•	•	•	•
Tandem load wheels polyurethane	•	•	•	•	•	•	•	•
Suspended operator's platform	•	•	•	•	•	•	•	•
Simultaneously driving and lifting the forks	•	•	•	•	•	•	•	•
Hill hold	•	•	•	•	•	•	•	•
Automatic parking brake	•	•	•	•	•	•	•	•
Lifting driver's platform, h=1000 mm (OPB20N2/25N2P, 20N2XP, 12N2FP)			•	•		•		•
Lift height (h3 + h13) 220 mm (OPB20N2/25N2, OPB12N2FP)	•	•	•	•				
Lift height (h3 + h13) 850 mm (OPB12N2F, OPB12N2FP)							•	•
Lift height (h3 + h13) 855 mm (0PB20N2X/25N2XP)					•	•		•
Simultaneous driving and lifting the driver's platform			•	•		•		•
Drive speed reduction when platform raised (4 km/h)			•	•		•		•
Drive speed reduction when forks raised (lift height > 300 mm)					•	•	•	•
ENVIRONMENT								
Cold store design, OC° to -35C°	•	•	•		•	•		•
DRIVE, LIFT CONTROLS								
Walk beside drive button in backrest, FWD/BWD	•	•	•					
Buttons for lift / lower on sides of backrest								
SAFETY								
Blue point safety light towards driving direction (forks trailing)	•	•	•					
Driving light towards driving direction (forks trailing)								
Warning strobe, yellow								
Drive alarm (programmable)								
Fire extinguisher	•	•			•			•
WHEEL OPTIONS								
Polyurethane traction and load wheels	•	•	•	•	•	•	•	•
Power friction traction wheel	•	•	•		•		•	
OUTLOOK								
Special RAL color on front machinery steel cover	•					•		



1.2 - 2.5 tonnes





= Standard

Multifunctional steering wheel with optional color display.



Optional walk beside drive button and buttons for lift / lower in backrest.



Fire extinguisher



Optional blue point safety light.

STANDARD EQUIPMENT & OPTIONS

= Standard= Option	ODDOONO	ODDOENO	ODDOONOD	ODBOENOD	oppositov.	ODDOONOVD	ODDAONOE	OPPIONOED
= Option	OPB20N2	OPB25N2	OPB20N2P	OPB25N2P	OPB20N2X	OPB20N2XP	OPB12N2F	OPB12N2FP
OTHER OPTIONS								
High drive speed 13 km/h (without load)		•		•	•	•	•	•
PIN code access with BDI display				•			•	
PIN code access with color display								
Color display without PIN code access								
Walk beside drive button in backrest, FWD / BWD				•		•	•	
Buttons for lift/lower on sides of backrest								
Accessory rail in front								
Picking tray, for OPB20/25N2P, OPBN2XP and OPB12N2FP models only. Max. 50 kg				•				
Scanner holder								
Equipment holder (RAM mountings)				•			•	
Wrapping holder								
Load backrest								
Rear grab handle on backrest								
Foot switch for lowering the driver's platform				•				
Sideways battery change								
Clipboard, A4				•			•	
Front storage boxes								
Storage folder on bottom of the platform								
Entry and exit rollers for crosswise pallet handling				•				•
Back cushion, tiltable to seat position for back & feet rest. Adjustable in heigh	t.							
Power supply, 12 V				•				
Power supply, USB 5 V								
Heavy duty front nylon strip covered bumper	•	•	•	•	•	•	•	•
Raised front guard plate								



1.2 - 2.5 tonnes






Equipment holder (RAM mountings)



Foot switch for lowering the driver's platform



Rear grab handle on backrest



Back cushion, tiltable to seat position. Adjustable in height.

WHEN RELIABILITY IS EVERYTHING...



Like any product bearing the "MITSUBISHI" name our materials handling equipment benefits from the tremendous heritage, huge resources and cutting-edge technology of one of the world's largest corporations - Mitsubishi **Heavy Industries Group.**

Engineering spacecraft, jet planes, power plants and more, MHI specialises in those technologies where performance, dependability and superiority decide your success or failure...

So when we promise you quality, reliability and value for money,

you know it's a guarantee we have the power to deliver.

That's why every model in our awardwinning and comprehensive range of lift trucks and warehouse equipment is built to a high specification – to ensure it keeps working for you. Day after day. Year after year. Whatever the job. Whatever the conditions.

YOU'LL NEVER WORK ALONE

As your local authorised dealer, we are here to keep your trucks working - through our extensive experience, our technical excellence and our commitment to customer care.

We are your local experts, backed by efficient channels to the entire organisation of Mitsubishi Forklift Trucks.

No matter where you are, we are close by with the capability to meet your needs.

Discover how Mitsubishi Forklift Trucks give you more from your local authorised dealer or when you visit our website www.mitforklift.com

Performance specifications may vary depending on standard manufacturing tolerances, vehicle condition, types of tyres, floor or surface conditions, applications or operating environment. Trucks may be shown with nonstandard options. Specific performance requirements and locally available configurations should be discussed with your distributor of Mitsubishi forklift trucks. We follow a policy of continual product improvement. For this reason, some materials, options and specifications could change without notice.

mitforklift@mcfe.nl

WESM1978 (09/19) © 2019 MCFE





















