

PEDESTRIAN STACKERS

1.0 - 1.6 tonnes

MAXIMISE YOUR STORAGE... MINIMISE YOUR EFFORT

Engineered to transform your storage capabilities, our compact AXiA ES stackers allow you to work productively - even in the tightest of spaces.

SPECIFICATIONS

SBP10N2	SBP16N2	SBP16N2R
SBP12N2	SBP16N2I	SBP16N2IR
SBP12N2I	SBP12N2R	SBP16N2S
SBP12PC	SBP12N2IR	SBP16N2SR
SBP14N2	SBP14N2R	
SBP14N2I	SBP14N2IR	







AXÍA ES SBP10-16N2/12PC Series

PEDESTRIAN STACKERS

1.0 - 1.6 tonnes





Engineered to transform your storage capabilities, our compact AXiA ES stackers allow you to work productively - even in the tightest of spaces.

It's all possible, thanks to this highvisibility model's compact powerhead, narrow chassis and ergonomic tiller arm.

AXIA ES is a perfect fit for your operators, too. The dual controls on the tiller arm make it suitable for left or right handed users. Its offset design maximise vision and safety.

AXIA ES lets you work more versatilely, too. Whether you need to fill shelves, block stack, pick or simply transport internally, AXiA ES is your perfect partner.

For operation on ramps and uneven floors, initial lift (i) models are the best choice. A straddle leg version is available for handling bottom-boarded pallets up to a width of 1200 mm. Foldable platforms for occasional ride-on use are available on the 1.2 to 1.6 tonne stackers.

FRAME AND BODY

- Low centre of gravity aids stability, for safe operation.
- High-visibility design maximises view of fork tips and working area.
- Ground clearance is only 20 mm making foot trapping unlikely.
- Sealed chassis offers protection against dirt, dust and other particles to reduce wear.
- Water-resistant design diverts splashed moisture away from key electrical components, for long truck
- Chill store design* down to 1°C, with rust-proof axles

OPERATOR ENVIRONMENT AND CONTROLS

- Easy-to-operate tiller arm features large, easy-use buttons so operators can focus on the task in hand.
- Left-handed or right-handed controls are possible, thanks to the versatile tiller arm.
- Micro-computer* including hour meter and battery indicator and cut

MAST AND FORK ASSEMBLY

- Tapered forks enhance safety, while offering guicker and easier access to pallets in racks or block stacks.
- Robust forks with welded construction, and rounded tips for effortless pallet entry, give extra strength and durability.

DRIVE

- Powerful AC drive motor gives excellent traction and ramp performance, as well as smooth, quiet, controlled operation, extended shift length and lower maintenance requirements.
- Oil-filled, sealed transmission* is shock-resistant, quiet and requires little maintenance.

BRAKES

 Parking brake is automatically activated, when necessary, for extra safety on ramps.

STEERING SYSTEM

 Small turning circle together with compact chassis and excellent visibility means exceptional manoeuvrability.

ELECTRICAL AND CONTROL SYSTEMS

- Programmable controller adjusts acceleration, travel speed and braking to suit the application and operator for greater versatility.
- Battery discharge indicator prevents deep discharge and allows for use to be monitored.
- PIN-code access** prevents unauthorised use of the truck.
- Performance setting including pre-set modes - allows instant programming without special tools.
- Battery rollers make changes quick, easy and safe.
- Li-ion battery (option)* allows for fast charging - removing the need for extra batteries.

OTHER FEATURES

 Rapid access features give guick and easy entry to all areas for checks and servicing.





There is more information on AXiA on mitforklift.com

For more extensive information please visit our website



mft2.eu/axiaes





OPTIONAL LI-ION BATTERY SYSTEMS FOR THE SBP12PC MODEL

MAKE YOUR FORKLIFT (AND ITS FUEL) **GO EVEN FURTHER**

Tried, tested and proven in the field. lead-acid batteries have been the longstanding top choice for companies employing electric lift trucks. However, with long charging times, demanding maintenance requirements, the need for extra batteries and high risk of operator misuse, it can be a challenge. Fortunately, there's a new battery system on the block: Li-ion from Mitsubishi Forklift Trucks.

Designed to meet your business' demands - including multi-shift (24/7) operations - without the need for spare batteries, our high-performance Li-ion battery system is up to 40 per cent more efficient than lead-acid counterparts. Plus, it's virtually error-proof, thanks to its ultra-low-maintenance design which prevent cell damage.

- Exceptional, zero-emissions efficiency 40% more efficient than lead-acid batteries and free from
- Ultra-low maintenance design demands just a full charge each week to activate cell balancing, as well as an annual CSV export/update.
- No space requied With no need for charging areas, there's no cost for set up and you can keep your profitable space just that: profitable..
- Quick charge capabilities mean that just 15 minutes is all your battery needs to keep your truck going a few more hours. (It only takes 1 to 2 hours to fully charge a completely discharged battery.)
- Higher sustained voltage ensures more consistent lifting and driving performance, which is particularly noticeable towards the end of a shift.
- TriCOM Technology delivers exceptionally high system efficiency (up to 97%).

- Water-free design With no water in the battery and no need to top up, there's no risk of operators damaging
- Active protection componentry This continuously monitors the system, highlighting potential issues, including
- Short circuit protection is offered by system safeguards including: deepdischarge and overcharge protection, individual cell temperature and voltage monitoring.
- On-the-go performance and **monitoring** is possible thanks to the system's integrated monitoring system with easy-to-read display unit, as well as an opportunity charger on board.

SBP12PC LI-ION BATTERY AND CHARGER

Battery capacity, Ah	104	
Charger capacity, Ah 1 hour	25	



mft2.eu/lion

VDI - PERFORMANCE & DIMENSIONS

	CHARACTERISTICS							
1.1	Manufacturer			Mitsuhishi Forklift Trucks	Mitsubishi Forklift Trucks	Mitsuhishi Forklift Trucks	Mitsuhishi Forklift Trucks	Mitsuhishi Forklift Trucks
1.2	Manufacturer's model designation			SBP12PC	SBP10N2	SBP12N2	SBP14N2	SBP16N2
1.3	Power source			Electric	Electric	Electric	Electric	Electric
1.4	Operator type			Pedestrian	Pedestrian	Pedestrian	Pedestrian	Pedestrian
1.5	Load capacity	Q	kg	1250	1000	1200	1400	1600
1.6	Load center distance	С	mm	600	600	600	600	600
1.8	Load wheel axle to fork face (forks lowered)	X	mm	950	625	600	625	625
1.9	Wheelbase	у	mm	1473	1141	1205	1205	1205
	WEIGHT							
2.1	Truck weight without load, with maximum battery weight		kg	775	820	1205	1220	1225
2.2	Axle loadings with nominal load & maximum battery weight, drive / load side		kg	875 / 1150	740 / 1080	830 / 1575	835 / 1785	835 / 1990
2.3	Axle loadings without load & with maximum battery weight, drive / load side		kg	575 / 200	605 / 215	820 / 385	825 / 395	825 / 400
	WHEELS, DRIVE TRAIN							
3.1	Tyres: PT = Power Thane, Vul = Vulkollan, P = Polyurethane, N = Nylon, R = Rubber drive / load side			Vul / Vul				
3.2	Tyre dimensions, drive side		mm	230 × 70	230 × 70	230 × 70	230 × 70	230 × 70
3.3	Tyre dimensions, load side		mm	85 × 99	85 × 90	85 × 90	85 × 75	85 × 75
3.4	Castor wheel dimensions (diameter x width)		mm	140 × 60	125 × 60	125 × 60	125 × 60	125 × 60
3.5	Number of wheels, load / drive side (x = driven)			1 + 1x /2	1 + 1x /2	1 + 1 x / 2	1 + 1 x / 4	1 + 1 x / 4
3.6	Track width (center of tyres), drive side	b10	mm	382	517	517	517	517
3.7	Track width (center of tyres), load side	b11	mm	355	385	385	385	385
	DIMENSIONS							
4.2b	Height	h1	mm	1400 / 1550	see tables	see tables	see tables	see tables
4.3	Free lift	h2	mm	-	see tables	see tables	see tables	see tables
4.4	Lift height	h3	mm	1700 / 2000	see tables	see tables	see tables	see tables
4.5	Height with mast extended	h4	mm	2145 / 2445	see tables	see tables	see tables	see tables
4.6	Initial lift	h5	mm	-	-	-	-	-
4.9	Height of tiller arm / steering console (min./max.)	h14	mm	913 / 1368	1050 / 1372	1050 / 1372	1050 / 1372	1050 / 1372
4.15	Fork height, fully lowered	h13	mm	90	90	90	90	90
4.19	Overall length	l1	mm	1877	1836	1900	1900	1900
4.20	Length to fork face	12	mm	677	686	750	750	750
4.21	Overall width	b1/b2	mm	660	800	800	800	800
4.22	Fork dimensions (thickness, width, length)	s/e/l	mm	65 / 185 / 1200	56 / 186 / 1150	56 / 186 / 1150	56 / 186 / 1150	56 / 186 / 1150
4.24	Fork carriage width	b3	mm	= 1.0	752	752	752	752
4.25	Outside width over forks (minimum / maximum)	b5	mm	540	570	570	570	570
4.26	Inner width of support legs	b4	mm	-	-	-	-	-
4.32	Ground clearance at center of wheelbase, (forks lowered)	m2	mm	25	20	20	20	20
4.33a	Working aisle width (Ast) with 1000 x 1200 mm pallets, load crosswise	Ast	mm	NA				
4.33b	Working aisle width (Ast3) with 1000 x 1200 mm pallets, load crosswise	Ast3	mm	NA	2221	0055	2255	0055
4.33c	Working aisle width (Ast) with 1000 x 1200 mm pallets, load crosswise, platform up/down	Ast	mm		2291	2355	2355	2355
4.33d	Working aisle width (Ast3) with 1000 x 1200 mm pallets, load crosswise, platform up/down Working aisle width (Ast) with 800 x 1200 mm pallets, load lengthwise	Ast3	mm	2507	1958	2022	2022	2022
4.34a	Working aisle width (Ast3) with 800 x 1200 mm pallets, load lengthwise	Ast	mm	2507				
4.34b	Working aisle width (Ast) with 800 x 1200 mm pallets, load lengthwise, platform up/down	Ast3	mm	2285	2202	22/7	22/7	22/7
4.34c	Working aiste width (Ast3) with 800 x 1200 mm pallets, load lengthwise, platform up/down	Ast	mm		2283	2347	2347	2347
4.34d 4.35	Turning radius	Ast3 Wa	mm	1835	2158 1383	2222 1447	2222 1447	2222 1447
4.35	PERFORMANCE	VV d	mm	1033	1303	1447	1447	1447
5.1	Travel speed, with / without load		km/h	5.7 / 6	6.0 / 6.0	6.0 / 6.0	6.0 / 6.0	6.0 / 6.0
5.2	Lifting speed, with / without load		m/s	0.10 / 0.20	0.12 / 0.26	0.12 / 0.26	0.12 / 0.26	0.14 / 0.27
5.3	Lowering speed, with / without load		m/s	0.11 / 0.12	0.35 / 0.40	0.35 / 0.40	0.35 / 0.40	0.35 / 0.40
5.7	Gradeability, with / without load		%	7 / 19	0.33 / 0.40	0.33 / 0.40	0.55 / 0.40	0.33 / 0.40
5.8	Maximum gradeability with / without load		%	7 / 17	8 / 15	8 / 15	8 / 15	8 / 15
5.9	Acceleration time (10 metres) with / without load		S	7.60 / 6.76	0 / 13	0 / 13	0 / 13	0 / 13
5.10	Service brakes (mechanical / hydraulic / electric / pneumatic)		3	Electric	Electric	Electric	Electric	Electric
3.10	ELECTRIC MOTORS			Zicoti ic	21001110	2.000.10	21001110	2.000110
6.1	Drive motor capacity (60 min. short duty)		kW	1.3	1.0	1.0	1.0	1.0
6.2	Lift motor output at 15% duty factor		kW	2.35	2.2	2.2	2.2	3.2
6.4	Battery voltage/capacity at 5-hour discharge		V/Ah	24 / 150-230	24 / 150	24 / 150-250	24 / 150	24 / 250 - 375
6.5	Battery weight		kg	140 - 215	151	151 - 212	212	212 - 294
6.6a	Energy consumption according to EN16796		kWh/h	2.0				
0.00	MISCELLANEOUS							
8.1	Type of drive control			Stepless	Stepless	Stepless	Stepless	Stepless
10.7	Level of noise at the ear level of the driver according to EN 12 053:2001 and EN ISO 4871 in work L	.pAZ	dB(A)	74.6 +/- 0.7			P	
10.7.1	Level of noise at the ear level of the driver according to EN 12 053:2001 and EN ISO 4871, drive/lift/i		dB(A)		60 / 60 / 41	60 / 60 / 41	60 / 60 / 41	70 / 72 / 41
10.7.2	Whole-body vibration (EN 13 059:2002)				-	-	-	-
10.7.3	Hand-arm vibration (EN 13 059:2002)				< 2.5	< 2.5	< 2.5	< 2.5

AXÍAES

SBP10 - 16N2 / 12PC Series

PEDESTRIAN AND COMPACT STACKERS

1.0 - 1.6 tonnes



SBP10N2



SBP12PC

VDI - PERFORMANCE & DIMENSIONS

	CHARACTERISTICS								
1.1	Manufacturer						Mitsubishi Forklift Trucks		
1.2	Manufacturer's model designation			SBP12N2(I)	SBP14N2(I)	SBP16N2(I)	SBP12N2R	SBP14N2R	SBP16N2R
1.3	Power source			Electric	Electric	Electric	Electric	Electric	Electric
1.4	Operator type			Pedestrian	Pedestrian	Pedestrian		Pedestrian / Stand-on	
	Load capacity	Q	kg	1200	1400	1600	1200	1400	1600
1.6	Load center distance	С	mm	600	600	600	600	600	600
1.8	Load wheel axle to fork face (forks lowered)	Х	mm	625 (925)	625 (925)	625 (925)	625	925	925
1.9	Wheelbase	У	mm	1205 (1615)	1205 (1615)	1205 (1615)	1205	1615	1615
2.1	WEIGHT Truck weight without load, with maximum battery weight		kg	1205 (1350)	1220 (1395)	1225 (1400)	1245	1435	1440
2.1	Axle loadings with nominal load & maximum battery weight, drive / load side		kg kg	830 (1180) / 1575 (1370)	835 (1240) / 1785 (1555)	835 (1275) / 1990 (1725)	870 / 1575	1280 / 1555	1315 / 1725
2.2	Axle loadings without load & with maximum battery weight, drive / load side		kg kg		825 (970) / 395 (425)		860 / 385	1010 / 425	1010 / 430
2.5	WHEELS, DRIVE TRAIN		Ng	020 (733) 7 303 (373)	020 (770) 7 070 (420)	020 (770) 7 400 (400)	000 / 000	10107 420	10107 400
3.1	Tyres: PT = Power Thane, Vul = Vulkollan, P = Polyurethane, N = Nylon, R = Rubber drive / load side			Vul / Vul	Vul / Vul	Vul / Vul	Vul / Vul	Vul / Vul	Vul / Vul
3.2	Tyre dimensions, drive side		mm	230 × 70	230 × 70	230 × 70	230 × 70	230 × 70	230 × 70
3.3	Tyre dimensions, load side		mm	85 × 90	85 × 75	85 × 75	85 × 90	85 × 75	85 × 75
3.4	Castor wheel dimensions (diameter x width)		mm	125 × 60	125 × 60	125 × 60	125 × 60	125 × 60	125 × 60
3.5	Number of wheels, load / drive side (x = driven)			1 + 1x /2	1 + 1x /4	1 + 1x /4	1 + 1x /2	1 + 1x /4	1 + 1x /4
3.6	Track width (center of tyres), drive side	b10	mm	517	517	517	517	517	517
3.7	Track width (center of tyres), load side	b11	mm	385	385	385	385	385	385
	DIMENSIONS								
4.2b	Height	h1	mm	see tables	see tables	see tables	see tables	see tables	see tables
4.3	Free lift	h2	mm	see tables	see tables	see tables	see tables	see tables	see tables
4.4	Lift height	h3	mm	see tables	see tables	see tables	see tables	see tables	see tables
4.5	Height with mast extended	h4	mm	see tables	see tables	see tables	see tables	see tables	see tables
	Initial lift	h5	mm	- (115)	- (115)	- (115)	115	115	115
4.9	Height of tiller arm / steering console (min./max.)	h14	mm	1050 / 1372	1050 / 1372	1050 / 1372	1150 / 1350	1150 / 1350	1150 / 1350
4.15	Fork height, fully lowered	h13	mm	90	90	90	90	90	90
4.19	Overall length	I1	mm	1900 (2007)	1900 (2007)	1900 (2007)	2127 / 2607	2127 / 2607	2127 / 2607
	Length to fork face	12	mm	750 (857)	750 (857)	750 (857)	977 / 1457	977 / 1457	977 / 1457
4.21	Overall width	b1/b2	mm	800	800	800	800	800	800
	Fork dimensions (thickness, width, length) Fork carriage width	s/e/l	mm	56 / 186 / 1150	56 / 186 / 1150	56 / 186 / 1150 752	56 / 186 / 1150 752	56 / 186 / 1150 752	56 / 186 / 1150
4.24	Outside width over forks (minimum / maximum)	b3 b5	mm	752 570	752 570	570	570	570	752 570
4.25	Inner width of support legs	b5	mm	570	570	570	570	570	3/0
4.26 4.32	Ground clearance at center of wheelbase, (forks lowered)	m2	mm mm	20	20	20	20	20	20
4.32 4.33a	Working aisle width (Ast) with 1000 x 1200 mm pallets, load crosswise	Ast	mm	20	20	20	20	20	20
4.33b	Working aisle width (Ast3) with 1000 x 1200 mm pallets, load crosswise	Ast3	mm						
4.33c	Working aisle width (Ast) with 1000 x 1200 mm pallets, load crosswise, platform up/down	Ast	mm	2355 (2653)	2355 (2653)	2355 (2653)	2773 / 3253	2773 / 3253	2773 / 3253
4.33d	Working aisle width (Ast3) with 1000 x 1200 mm pallets, load crosswise, platform up/down	Ast3	mm	2022 (2123)	2022 (2123)	2022 (2123)	2243 / 2723	2243 / 2723	2243 / 2723
4.34a	Working aisle width (Ast) with 800 x 1200 mm pallets, load lengthwise	Ast	mm	2022 (2120)	2022 (2:20)	2022 (2120)	22.07.2720	22.07.2720	22 10 / 2/20
4.34b	Working aisle width (Ast3) with 800 x 1200 mm pallets, load lengthwise	Ast3	mm						
4.34c	Working aisle width (Ast) with 800 x 1200 mm pallets, load lengthwise, platform up/down	Ast	mm	2347 (2533)	2347 (2533)	2347 (2533)	2653 / 3133	2653 / 3133	2653 / 3133
4.34d	Working aisle width (Ast3) with 800 x 1200 mm pallets, load lengthwise, platform up/down	Ast3	mm	2222 (2323)	2222 (2323)	2222 (2323)	2443 / 2923	2443 / 2923	2443 / 2923
	Turning radius	Wa	mm	1447 (1848)	1447 (1848)	1447 (1848)	1968 / 2448	1968 / 2448	1968 / 2448
	PERFORMANCE								
5.1	Travel speed, with / without load		km/h	6.0 / 6.0	6.0 / 6.0	6.0 / 6.0	6.0 / 6.0	6.0 / 6.0	6.0 / 6.0
5.2	Lifting speed, with / without load		m/s	0.12 / 0.26	0.12 / 0.26	0.14 / 0.27	0.12 / 0.26	0.12 / 0.26	0.14 / 0.27
5.3	Lowering speed, with / without load		m/s	0.35 / 0.40	0.35 / 0.40	0.35 / 0.40	0.35 / 0.40	0.35 / 0.40	0.35 / 0.40
5.7	Gradeability, with / without load		%						
5.8	Maximum gradeability with / without load		%	8 / 15	8 / 15	8 / 15	8 / 15	8 / 15	8 / 15
5.9	Acceleration time (10 metres) with / without load		S						
5.10	Service brakes (mechanical / hydraulic / electric / pneumatic)			Electric	Electric	Electric	Electric	Electric	Electric
	ELECTRIC MOTORS					1.0		1.0	
6.1	Drive motor capacity (60 min. short duty)		kW	1.0	1.0	1.0	1.0	1.0	1.0
	Lift motor output at 15% duty factor		kW	2.2	2.2	3.2	2.2	2.2	3.2
6.4	Battery voltage/capacity at 5-hour discharge		V/Ah	24 / 150-250	24 / 250	24 / 250-375	2//150 250	27.7.250	2//250.275
6.5	Battery weight Energy concumption according to EN14794		kg	151 - 212	212	212-294	24 / 150 - 250	24 / 250	24 / 250-375
6.6a	Energy consumption according to EN16796 MISCELLANEOUS		kWh/h				151 - 212	212	212-294
0 1	Type of drive control			Ctorless	Ctorless	Ctorless	Storless	Storless	Stopless
8.1 10.7	Level of noise at the ear level of the driver according to EN 12 053:2001 and EN ISO 4871 in work Lp	ηΔ7	dB(A)	Stepless	Stepless	Stepless	Stepless	Stepless	Stepless
10.7	Level of noise at the ear level of the driver according to EN 12 053:2001 and EN ISO 4871, drive/lift/id		dB(A)	60 / 60 / 41	60 / 60 / 41	70 / 72 / 41	60 / 60 / 41	60 / 60 / 41	70 / 72 / 41
	Whole-body vibration (EN 13 059:2002)	LPAL	uD(A)	00 / 00 / 41	-	70 / / 2 / 41	0.8	0.8	0.8
	Hand-arm vibration (EN 13 059:2002)			< 2.5	< 2.5	< 2.5	< 2.5	< 2.5	< 2.5
10.7.3				~ 2.3	- 2.3	- 4.0	- 2.0	- 4.5	- 4.5

VDI - PERFORMANCE & DIMENSIONS

	CHARACTERISTICS							
1.1	Manufacturer			Mitsubishi Forklift Trucks				
1.2	Manufacturer's model designation			SBP12N2(I)R	SBP14N2(I)R	SBP16N2(I)R	SBP16N2S	SBP16N2SR
1.3	Power source			Electric	Electric	Electric	Electric	Electric
1.4	Operator type			Pedestrian	Pedestrian	Pedestrian	Pedestrian	Pedestrian
1.5	Load capacity	Q	kg	1200	1400	1600	1600	1600
1.6	Load center distance	c	mm	600	600	600	600	600
1.8	Load wheel axle to fork face (forks lowered)	X	mm	625 (925)	625 (925)	625 (925)	650	650
1.9	Wheelbase	y		1205 (1615)	1205 (1615)	1205 (1615)	1295	1295
1.7	WEIGHT	у	mm	1203 (1013)	1203 (1013)	1203 (1013)	1273	1273
2.1	Truck weight without load, with maximum battery weight		kg	1245 (1390)	1260 (1435)	1265 (1440)	1397	1437
2.2	Axle loadings with nominal load & maximum battery weight, drive / load side		kg	870 (1220) / 1575 (1370)	875 (1280) / 1785 (1555)	875 (1315) / 1990 (1725)	1941 / 1056	1981 / 1056
2.2	Axle loadings without load & with maximum battery weight, drive / load side		kg	860 (995) / 385 (395)	865 (1010) / 395 (425)	865 (1010) / 400 (430)	945 / 452	985 / 452
2.3	WHEELS, DRIVE TRAIN		NУ	000 (773) 7 303 (373)	003 (1010) / 373 (423)	003 (1010) / 400 (430)	743 / 432	703 / 432
3.1	Tyres: PT = Power Thane, Vul = Vulkollan, P = Polyurethane, N = Nylon, R = Rubber drive / load side			Vul / Vul				
3.1	Tyre dimensions, drive side		mm	230 × 70	230 × 70	230 × 70	230 × 70	230 × 70
3.3	Tyre dimensions, load side		mm	85 × 90	85 × 75	85 × 75	85 × 75	85 × 75
3.4	Castor wheel dimensions (diameter x width)			125 × 60	125 × 60	125 × 60	125 × 60	125 × 60
3.4	Number of wheels, load / drive side (x = driven)		mm	1 + 1x /2	1 + 1x /4			
	Track width (center of tyres), drive side	b10		517	517	517	517	517
3.6	Track width (center of tyres), load side		mm					
3.7	DIMENSIONS	b11	mm	385	385	385	1025-1425	1025-1425
/ Ob	Height	L 1		a a a dalala a		a a a da la la a		a a a dalla a
4.2b	Free lift	h1	mm	see tables				
4.3	Lift height	h2	mm	see tables				
4.4	Height with mast extended	h3	mm	see tables				
4.5	· · ·	h4	mm	see tables				
4.6	Initial lift Height of tiller arm / steering console (min./max.)	h5	mm	- (115)	- (115)	- (115)	-	-
4.9	9	h14	mm	1150 / 1350	1150 / 1350	1150 / 1350	1150/1350	1150 / 1350
4.15	Fork height, fully lowered	h13	mm	90	90	90	85	85
4.19	Overall length	I1	mm		2020 (2127) / 2500 (2607)		1967	2087 / 2567
4.20	Length to fork face	12	mm			870(977)/1350(1457)	817	937 / 1417
4.21	Overall width	b1/b2	mm	800	800	800	800 / 1140-1575	800 / 1140-1575
4.22	Fork dimensions (thickness, width, length)	s/e/l	mm	56 / 186 / 1150	56 / 186 / 1150	56 / 186 / 1150	40 / 100 / 1150	40 / 100 / 1150
4.24	Fork carriage width	b3	mm	752	752	752	980	980
4.25	Outside width over forks (minimum / maximum)	b5	mm	570	570	570	260-900	260-900
4.26	Inner width of support legs	b4	mm	-	-	-	1015-1450	1015-1450
4.32	Ground clearance at center of wheelbase, (forks lowered)	m2	mm	20	20	20	20	20
4.33a	Working aisle width (Ast) with 1000 x 1200 mm pallets, load crosswise	Ast	mm					
4.33b	Working aisle width (Ast3) with 1000 x 1200 mm pallets, load crosswise	Ast3	mm					
4.33c	Working aisle width (Ast) with 1000 x 1200 mm pallets, load crosswise, platform up/down	Ast	mm		2475 (2773) / 2955 (3253)		2430	2550 / 3030
4.33d	Working aisle width (Ast3) with 1000 x 1200 mm pallets, load crosswise, platform up/down	Ast3	mm	2142 (2243) / 2622 (2723)	2142 (2243) / 2622 (2723)	2142 (2243) / 2622 (2723)	2085	2205 / 2685
4.34a	Working aisle width (Ast) with 800 x 1200 mm pallets, load lengthwise	Ast	mm					
4.34b	Working aisle width (Ast3) with 800 x 1200 mm pallets, load lengthwise	Ast3	mm					
4.34c	Working aisle width (Ast) with 800 x 1200 mm pallets, load lengthwise, platform up/down	Ast	mm	2467 (2653) / 2947 (3133)	2467 (2653) / 2947 (3133)	2467 (2653) / 2947 (3133)	2415	2535 / 3015
4.34d	Working aisle width (Ast3) with 800 x 1200 mm pallets, load lengthwise, platform up/down	Ast3	mm	2342 (2443) / 2822 (2923)	2342 (2443) / 2822 (2923)	2342 (2443) / 2822 (2923)	2285	2405 / 2885
4.35	Turning radius	Wa	mm	1567 (1968) / 2047 (2448)	1567 (1968) / 2047 (2448)	1567 (1968) / 2047 (2448)	1535	1655 / 2135
	PERFORMANCE							
5.1	Travel speed, with / without load		km/h	6.0 / 6.0	6.0 / 6.0	6.0 / 6.0	6.0 / 6.0	6.0 / 6.0
5.2	Lifting speed, with / without load		m/s	0.12 / 0.26	0.12 / 0.26	0.14 / 0.27	0.14 / 0.27	0.14 / 0.27
5.3	Lowering speed, with / without load		m/s	0.35 / 0.40	0.35 / 0.40	0.35 / 0.40	0.35 / 0.40	0.35 / 0.40
5.7	Gradeability, with / without load		%	8 / 15	8 / 15	8 / 15	8 / 15	8 / 15
5.8	Maximum gradeability with / without load		%					
5.9	Acceleration time (10 metres) with / without load		s					
5.10	Service brakes (mechanical / hydraulic / electric / pneumatic)			Electric	Electric	Electric	Electric	Electric
	ELECTRIC MOTORS							
6.1	Drive motor capacity (60 min. short duty)		kW	1.0	1.0	1.0	1.0	1.0
6.2	Lift motor output at 15% duty factor		kW	2.2	2.2	3.2	3.2	3.2
6.4	Battery voltage/capacity at 5-hour discharge		V/Ah	24 / 150-250	24 / 250	24 / 250-375	24 / 250-375	24 / 250-375
6.5	Battery weight		kg	151-212	212	212-294	212-294	212-294
6.6a	Energy consumption according to EN16796		kWh/h					
	MISCELLANEOUS							
8.1	Type of drive control			Stepless	Stepless	Stepless	Stepless	Stepless
10.7	Level of noise at the ear level of the driver according to EN 12 053:2001 and EN ISO 4871 in work L	pAZ	dB(A)					
10.7.1	Level of noise at the ear level of the driver according to EN 12 053:2001 and EN ISO 4871, drive/lift/in		dB(A)	60 / 60 / 41	60 / 60 / 41	70 / 72 / 41	70 / 72 / 41	70 / 72 / 41
10.7.2	Whole-body vibration (EN 13 059:2002)	·		0.8	0.8	0.8		0.8
	Hand-arm vibration (EN 13 059:2002)			< 2.5	< 2.5	< 2.5	< 2.5	< 2.5
10.7.3				- 2.5	- 2.3	- 2.3	- 2.0	- 2.0



SBP10 - 16N2 / 12PC Series

PEDESTRIAN STACKERS

1.0 - 1.6 tonnes



SBP16N2SR

MAST PERFORMANCE AND CAPACITY



SBP10-16N2(I)(S)(R) / 12PC Series

PEDESTRIAN STACKERS

1.0 - 1.6 tonnes

MAST TYPE	h3 + h13 mm	h1 mm	h4 mm	h2 + h13 mm	MAST TYPE	h3 + h13 mm	h1 mm	h4 mm
	s	BP10N2			SBP1	2/14/16N	2I / SBP1	2/14/1
SIMPLEX	1500	1980	1980	1500	SIMPLEX	1500	2055	2055
	2500	1775	3000	195		2500	1940	3105
DUPLEX	2900	1975	3400	195		2900	2140	3505
	3300	2175	3800	195	DUPLEX	3300	2340	3905
	s	BP12PC				3600	2490	4205
						4300	2840	4905
DUPLEX	1790 2090	1400* 1550*		NA NA		2500	1940	3105
	2090	1550		NA	DUPLEX	2900	2140	3505
SBP	12/14/16N	12 / SBP1	2/14/16	N2R	FREE-LIFT	3300	2340	3905
SIMPLEX	1500	1950	1950	1500		3600	2490	4205
SIMPLEA	2500	1835	3000	200		4300	2840	4905
	2900	2035	3400	200		4100	2060	4745
DUPLEX	3300	2235	3800	200	TRIPLEX	4300	2125	4945
DUPLEX	3600	2385	4100	200	TILLI EEX	4700	2260	5345
	4300	2735	4800	200		5400**	2490	6045
	2500	1775	2940	1355		4100	2060	4745
	2900	1975	3340	1555	TRIPLEX	4300	2125	4945
DUPLEX	3300	2235	3800	1755	FREE-LIFT	4700	2260	5345
FREE-LIFT	3600	2385	4100	1905		5400**	2490	6045
	4300	2735	4800	2255		SBP16N2	S / SBP	16N2SR
	4100	1955	4640		SIMPLEX	1500	2030	2030
	4300	2020	4840		JII-II LLX	2500	1915	3080
TRIPLEX	4700	2153	5240			2900	2115	3480
	5400**	2385	5940		DUPLEX	3300	2315	3880
	4100	1955	4640	1475	DOFLEX	3600	2465	4180
TRIPLEX	4300	2020	4840	1540		4300	2815	4880
FREE-LIFT	4700	2153	5240	1673		2500	1915	3080
	5400**	2385	5940	1905		2900	2115	3480
					DUPLEX	3300	2315	3880
h1 closed r	mast heigh	t include:	s poly car	bonate	FREE-LIFT			

finger protection. Mast height excl. Finger protection

Simplex

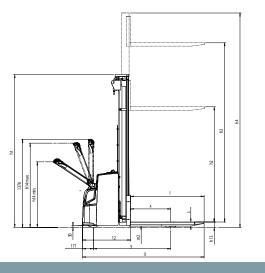
DS = Duplex with clear-view mast DEV Duplex with full free lift

TR = Triplex with clear-view mast TREV = Triplex with full free lift

h3+h13 = Lifting height

Lowered mast height Raised mast height

h2+h13 = Free lift



h2 + h13 mm

TRIPLEX

FREE-LIFT

Ast = Working aisle width

Ast3 = Working aisle width (b12 <1000 mm) Ast = Wa + $\sqrt{(16 - x)^2 + (b12 / 2)^2} + a$

Ast3 = Wa + 16 - x + a

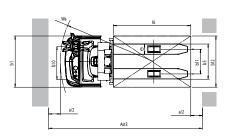
l6 = Pallet length b12 = Pallet width

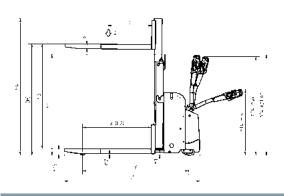
Wa = Turning radius

x = Load wheel axle to fork face

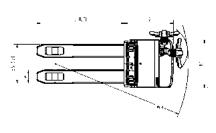
a = Safety clearance = 2 x 100 mm

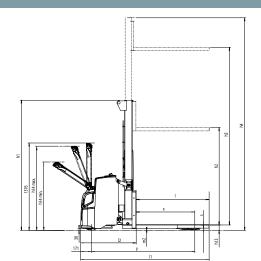
SBP10 / 12 / 14 / 16N2



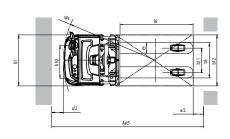


SBP12PC





SBP12 / 14 / 16N2I



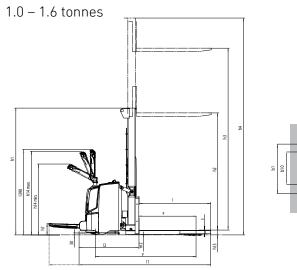
is 1343mm / 1493mm. ** Only SBP14N2-16N2 & SBP14N2I-16N2I

MAST PERFORMANCE AND CAPACITY

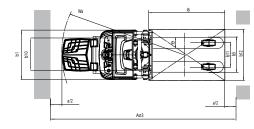
AXÍA ES

SBP10-16N2/12PC Series

PEDESTRIAN STACKERS



SBP12 / 14 / 16N2(I)R WITH FOLDING PLATFORM



SBP12 / 14 / 16N2R WITH FOLDING PLATFORM

Ast = Working aisle width Ast3 = Working aisle width (b12 <1000 mm) Ast = Wa + $\sqrt{(16 - x)^2 + (b12/2)^2} + a$

Ast3 = Wa + l6 -x +a

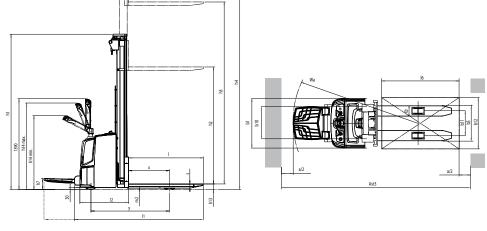
Wa = Turning radius

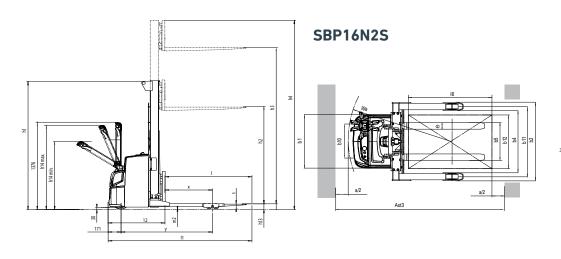
x = Load wheel axle to fork face

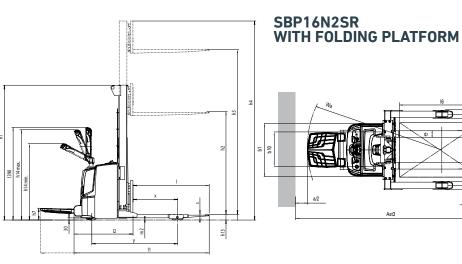
a = Safety clearance = 2 x 100 mm

l6 = Pallet length

b12 = Pallet width







STANDARD EQUIPMENT & OPTIONS

Continuing improvement may lead to changes in these specifications

= Option	SBP10N2	SBP12PC	SBP12N2(I)	SBP14N2(I)	SBP16N2(I)	SBP12N2(I)R	SBP14N2(I)R S	BP16N2(I)R	SBP16N2S	SBP16N2SF
GENERAL										
LED discharge indicator, no hour meter	•		•	•	•	•	•	•	•	•
Multifunctional display, including hour meter										
Micro-computer incl. hour meter and battery indicator with cutout (ATC T4)		•								
PIN code login 100 codes		•								
PIN code login 4 codes	•		•	•	•	•	•	•	•	•
Offset tiller arm with display and keypad		•								
Chill store design, down to 1°C, with rust-protected axles		•								
Proportional valve for lifting and lowering, controlled by fingertip lever on	_		_	_	_	_	_	_	_	_
tiller head	•		•	•	•	•	•	•	•	•
Electric on/off valve for lifting and lowering, controlled by rocker switch on		_								
tiller head		•								
Polyurethane drive wheel	•	•	•	•	•	•	•	•	•	•
Polyurethane drive wheel or rubber		•								
Initial lift			(●)	(()	(●)	(●)	(●)	(•)		
Single load wheels polyurethane	•	•	•	(0)	(0)	(0)	(0)	(0)		
Tandem load wheels polyurethane		0	0	•	•	•	•	•	•	•
Adjustable width between straddle load legs; 900mm - 1300mm				•		•		•	•	
Sideways battery change (250Ah battery only)			•	•	•	•		•		
Li-ion batteries		•								
ENVIRONMENT										
Cold store design, OC° to -35C°	•	•	•	•	•	•	•	•	•	•
DRIVE AND LIFT CONTROLS										
Heavy duty tiller head - with key switch entry		•								
Tiller in line with chassis contour										
Tiller up drive	•		•	•	•	•	•	•	•	•
WHEEL OPTIONS										
Polyurethane traction and load wheels					_	_	_	_	_	
	•	•	•	•	•	•	•	•	•	•
Power friction traction wheel	•	•			•		•		•	
Non-marking drive wheeel		•								
Anti-static drive wheel		•								
OTHER OPTIONS										
Speed reduction 0,5km/h above 1000mm lift, duplex and triplex masts without free lift			•	•	•	•		•	•	•
Speed reduction 0,5km/h above free lift, duplex and triplex										
masts with free lift			•			•	•			
Inbuilt charger, 30A	•		•	•	•	•	•	•	•	
Rubber foot protection										
Diselectric band		•								
Key switch	•		•	•	•	•	•	•	•	•
Piezo buzzer instead of standard horn	-	•	_	_	-	-		_	_	-
Special RAL colour		•	•	•	•	•	•	•	•	
Load backrest		•	•	•		•	•	•	•	
Accessory rack				•	•	•	•		•	
· ·										

*Only available on SBP12PC. ***Not available on SBP12PC.



SBP10-16N2/12PC Series

PEDESTRIAN STACKERS

1.0 – 1.6 tonnes



Rubber foot protection




Sealed inbuilt charger



Equipment bar for mounting accessories (on most models)

WHEN RELIABILITY IS EVERYTHING...



AXÍA THE ALL ROUNDER With a name that reflects its manoeuvrability, AXIA combines award-winning ergonomics with high performance and low maintenance features to deliver a complete warehouse support package.

Efficient, versatile and durable, AXIA is the perfect choice for every workplace.

Like any product bearing the "MITSUBISHI" name our materials handling equipment benefits from the tremendous heritage, huge resources and cutting-edge technology of one of the world's largest corporations - Mitsubishi Heavy Industries Group.

Engineering spacecraft, jet planes, power plants and more, MHI specialises in those technologies where performance, dependability and superiority decide your success or failure...

So when we promise you quality, reliability and value for money, you know it's a guarantee we have the power to deliver.

That's why every model in our awardwinning and comprehensive range of lift trucks and warehouse equipment is built to a high specification - to ensure it keeps working for you. Day after day. Year after year. Whatever the job. Whatever the conditions.

YOU'LL NEVER WORK ALONE

As your local authorised dealer, we are here to keep your trucks working - through our extensive experience, our technical excellence and our commitment to customer care.

We are your local experts, backed by efficient channels to the entire organisation of Mitsubishi Forklift Trucks.

No matter where you are, we are close by with the capability to meet your needs.

Discover how Mitsubishi Forklift Trucks give you more from your local authorised dealer or when you visit our website www.mitforklift.com

Performance specifications may vary depending on standard manufacturing tolerances, vehicle condition, types of tyres, floor or surface conditions, applications or operating environment. Trucks may be shown with nonstandard options. Specific performance requirements and locally available configurations should be discussed with your distributor of Mitsubishi forklift trucks. We follow a policy of continual product improvement. For this reason, some materials, options and specifications could change without notice.











mitforklift@mcfe.nl

WESM1989 (10/19) © 2019 MCFE

Mitsubishi Caterpillar Forklift Europe B.V. Hefbrugweg 77, 1332 AM Almere The Netherlands Tel: +31 (0)36 5494 411











